

## Steer #41 Butler Co. Cattlemen/Ben Lovrein

Breeder:

On-test Weight 11/29/2019: 590 lbs. Interim Weight 2/18/2020: 874 lbs. Off-test Weight 4/27/2020: 1186 lbs.

#### 11/29/2019 Ultrasound

Rump Fat: 0.10 in. REA: 8.4 sq. in. IMF: 2.34

Marble Score: 302 **2/18/2020 Ultrasound** 

Rump Fat: 0.18 in. REA: 10.8 sq. in.

IMF: 2.11

Marble Score: 289
Carcass Data

Pay Weight: 1162 lbs.

HCW: 746 lbs. % Dress: 64.18% Back Fat: 0.40 in. Yield Grade: 2

Quality Grade: High Select

REA: 13.03sq. in. REA/CWT: 1.75 Marbling Score: 378 Retail Product: 64.68

**Carcass Value** 

\$1344.73 YG2 +\$22.38 Select -\$122.49 Total \$1244.62 Total Feed DM: 3614

Feed to Gain: 6.51

Retail Value average Day on Test: \$4.74



#### Steer #43

#### **Rob Medberry/Jim Mosher**

Breeder: Rob Medberry

On-test Weight 11/29/2019: 710 lbs. Interim Weight 2/18/2020: 1021 lbs. Off-test Weight 4/27/2020: 1288 lbs.

#### 11/29/2019 Ultrasound

Rump Fat: 0.11 in. REA: 6.9 sq. in. IMF: 4.12

Marble Score: 403 **2/18/2020 Ultrasound** 

Rump Fat: 0.23 in. REA: 10.4 sq. in.

IMF: 5.63

Marble Score: 489 Carcass Data

Pay Weight: 1262 lbs.

HCW: 802 lbs. % Dress: 63.54% Back Fat: 0.58 in. Yield Grade: 3

Quality Grade: Low Choice

REA: 11.05 sq. in. REA/CWT: 1.38 Marbling Score: 485 Retail Product: 59.73

Carcass Value

\$1445.68

Total \$1445.68

Total Feed DM: 3927 Feed to Gain: 5.45

Retail Value average Day on Test: \$4.62



### Steer #44 Lubben White Oak

Breeder: Lubben White Oak Farms On-test Weight 11/29/2019: 800 lbs. Interim Weight 2/18/2020: 1271 lbs. Off-test Weight 4/27/2020: 1718 lbs.

Farms/Monticello Vet Clinic

#### 11/29/2019 Ultrasound

Rump Fat: 0.08 in. REA: 8.7 sq. in. IMF: 1.97

Marble Score: 281 **2/18/2020 Ultrasound** 

Rump Fat: 0.18 in. REA: 13.8 sq. in.

IMF: 3.09

Marble Score: 345
Carcass Data

Pay Weight: 1684 lbs.

HCW: 1062 lbs. % Dress: 63.08% Back Fat: 0.37 in. Yield Grade: 2

Quality Grade: Low Choice

REA: 16.64 sq. in. REA/CWT: 1.57 Marbling Score: 443 Retail Product: 65.23

**Carcass Value** 

\$1914.35 YG2 +\$31.86 >1050 -\$265.50 Total \$1680.71 Total Feed DM: 5316

Total Feed DM: 5316 Feed to Gain: 6.82

Retail Value average Day on Test: \$6.69



### Steer #45

#### Linn Co. Cattlemen

Breeder: Neal & Jennifer Horning On-test Weight 11/29/2019: 725 lbs. Interim Weight 2/18/2020: 1119 lbs. Off-test Weight 4/27/2020: 1422 lbs.

#### 11/29/2019 Ultrasound

Rump Fat: 0.18 in. REA: 10.2 sq. in.

IMF: 3.41

Marble Score: 363 **2/18/2020 Ultrasound** 

Rump Fat: 0.39 in. REA: 15.1 sq. in.

IMF: 5.43

Marble Score: 478
Carcass Data

Pay Weight: 1394 lbs.

HCW: 920 lbs. % Dress: 66.02% Back Fat: 0.73 in. Yield Grade: 3

Quality Grade: Average Choice

REA: 14.09 sq. in. REA/CWT: 1.53 Marbling Score: 589 Retail Product: 60.40

**Carcass Value** 

\$1658.39 CAB +\$41.58 Total \$1699.97 Total Feed DM: 4375 Feed to Gain: 5.68

Retail Value average Day on Test: \$6.06



# Steer #46 Lubben White Oak Farms/Devinish Feeds/Citizens State Bank

Breeder: Lubben White Oak Farms On-test Weight 11/29/2019: 710 lbs. Interim Weight 2/18/2020: 1097 lbs. Off-test Weight 4/27/2020: 1515 lbs.

#### 11/29/2019 Ultrasound

Rump Fat: 0.10 in. REA: 9.9 sq. in. IMF: 2.39

Marble Score: 305 **2/18/2020 Ultrasound** 

Rump Fat: 0.29 in. REA: 13.8 sq. in.

IMF: 3.44

Marble Score: 365

#### **Carcass Data**

Pay Weight: 1485 lbs.

HCW: 969 lbs. % Dress: 65.27% Back Fat: 0.61 in. Yield Grade: 3

Quality Grade: Average Choice


REA: 15.38 sq. in. REA/CWT: 1.59 Marbling Score: 554 Retail Product: 62.48

**Carcass Value** 

\$1746.71 CAB +\$43.80 Total \$1790.51

Total Feed DM: 4930 Feed to Gain: 7.04

Retail Value average Day on Test: \$6.96



#### Steer #47

#### **Johnson Family Farm**

Breeder:

On-test Weight 11/29/2019: 610 lbs. Interim Weight 2/18/2020: 1027 lbs. Off-test Weight 4/27/2020: 1375 lbs.

#### 11/29/2019 Ultrasound

Rump Fat: 0.14 in. REA: 8.2 sq. in. IMF: 2.26

Marble Score: 298 **2/18/2020 Ultrasound** 

Rump Fat: 0.37 in. REA: 11.7 sq. in.

IMF: 3.72

Marble Score: 381
Carcass Data

Pay Weight: 1348 lbs.

HCW: 881 lbs. % Dress: 65.38% Back Fat: 0.54 in. Yield Grade: 2

Quality Grade: Average Choice

REA: 14.73 sq. in. REA/CWT: 1.67 Marbling Score: 539 Retail Product: 63.60

**Carcass Value** 

\$1588.09 CAB +\$39.82 YG2 +\$26.43 Total \$1654.34 Total Feed DM: 4315 Feed to Gain: 7.19

Retail Value average Day on Test: \$6.79



## Steer #48 Pine View Farms LLC/Tri-Vet Associates

Breeder: Pine View Farms LLC On-test Weight 11/29/2019: 780 lbs. Interim Weight 2/18/2020: 1222 lbs. Off-test Weight 4/27/2020: 1545 lbs.

11/29/2019 Ultrasound

Rump Fat: 0.11 in. REA: 10.0 sq. in.

IMF: 4.14

Marble Score: 404 **2/18/2020 Ultrasound** 

Rump Fat: 0.37 in. REA: 11.5 sq. in. IMF: 8.66

Marble Score: 661
Carcass Data

Pay Weight: 1514 lbs.

HCW: 974 lbs. % Dress: 64.33% Back Fat: 0.62 in. Yield Grade: 3

Quality Grade: Low Prime

REA: 13.85 sq. in. REA/CWT: 1.42 Marbling Score: 765 Retail Product: 60.46

**Carcass Value** 

\$1755.73 Prime +\$89.51 Total \$1845.24

Total Feed DM: 4879 Feed to Gain: 6.34

Retail Value average Day on Test: \$6.50



## Steer #49 Custom Precast

Breeder: Jason Kurt

On-test Weight 11/29/2019: 605 lbs. Interim Weight 2/18/2020: 1064 lbs. Off-test Weight 4/27/2020: 1425 lbs.

#### 11/29/2019 Ultrasound

Rump Fat: 0.08 in. REA: 8.1 sq. in.

IMF: 2.9

Marble Score: 334 **2/18/2020 Ultrasound** 

Rump Fat: 0.18 in. REA: 11.3 sq. in.

IMF: 3.73

Marble Score: 381
Carcass Data

Pay Weight: 1397 lbs.

HCW: 925 lbs. % Dress: 66.24% Back Fat: 0.43 in. Yield Grade: 2

Quality Grade: Low Choice

REA: 14.74 sq. in. REA/CWT: 1.59 Marbling Score: 437 Retail Product: 64.11

Carcass Value \$1667.40 YG2 +\$27.75

Total \$1695.15 Total Feed DM: 4546

Feed to Gain: 7.71

Retail Value average Day on Test: \$7.25



# Steer #50 Loren Truelson/Risius Family Vet Service/Wyffels Hybrids/Clinton Co. Cattlemen

Breeder: Loren Truelson

On-test Weight 11/29/2019: 650 lbs. Interim Weight 2/18/2020: 984 lbs. Off-test Weight 4/27/2020: 1180 lbs.

#### 11/29/2019 Ultrasound

Rump Fat: 0.09 in. REA: 8.8 sq. in.

IMF: 2.33

Marble Score: 302 **2/18/2020 Ultrasound** 

Rump Fat: 0.18 in. REA: 11.1 sq. in.

IMF: 2.72

Marble Score: 324

#### **Carcass Data**

Pay Weight: 1156 lbs.

HCW: 726 lbs. % Dress: 62.78% Back Fat: 0.23 in. Yield Grade: 1

Quality Grade: Low Select


REA: 13.55 sq. in. REA/CWT: 1.87 Marbling Score: 334 Retail Product: 67.25

**Carcass Value** 

\$1308.68 YG1 +\$36.20 Select -\$119.21 Total \$1225.77

Total Feed DM: 3285 Feed to Gain: 5.52

Retail Value average Day on Test: \$4.36



#### Steer #51

#### Marcel & Susie Sebetka

Breeder: Marcel Sebetka

On-test Weight 11/29/2019: 620 lbs. Interim Weight 2/18/2020: 924 lbs. Off-test Weight 4/27/2020: 1216 lbs.

#### 11/29/2019 Ultrasound

Rump Fat: 0.3 in. REA: 8.0 sq. in. IMF: 2.71

Marble Score: 323 2/18/2020 Ultrasound

Rump Fat: 0.48 in. REA: 10.2 sq. in.

IMF: 3.49

Marble Score: 368 **Carcass Data** 

Pay Weight: 1192 lbs.

HCW: 791 lbs. % Dress: 66.38% Back Fat: 0.82 in. Yield Grade: 3

Quality Grade: Average Choice

REA: 13.14 sq. in. **REA/CWT: 1.66** Marbling Score: 510 Retail Product: 60.06

**Carcass Value** \$1425.85 CAB +\$35.75 Total \$1461.60 Total Feed DM: 3892

Feed to Gain: 6.28

Retail Value average Day on Test: \$5.20



## Steer #52 Bruce & Peyton River/Central Veterinary Clinic

Breeder: Bruce & Peyton River On-test Weight 11/29/2019: 725 lbs. Interim Weight 2/18/2020: 1132 lbs. Off-test Weight 4/27/2020: 1400 lbs.

#### 11/29/2019 Ultrasound

Rump Fat: 0.2 in. REA: 8.7 sq. in. IMF: 5.34

Marble Score: 472 **2/18/2020 Ultrasound** 

Rump Fat: 0.3 in. REA: 13.4 sq. in.

IMF: 3.84

Marble Score: 387 Carcass Data

Pay Weight: 1372 lbs.

HCW: 872 lbs. % Dress: 63.56% Back Fat: 0.64 in. Yield Grade: 3


Quality Grade: High Choice

REA: 13.46 sq. in. REA/CWT: 1.54 Marbling Score: 623 Retail Product: 61.17

**Carcass Value** 

\$1571.86 CAB +\$39.41 Total \$1611.28 Total Feed DM: 4474 Feed to Gain: 6.48

Retail Value average Day on Test: \$5.57



## Steer #53 Innovative Ag Service/River Valley

Breeder: Jason Kurt

On-test Weight 11/29/2019: 765 lbs. Interim Weight 2/18/2020: 1227 lbs. Off-test Weight 4/27/2020: 1673 lbs.

#### 11/29/2019 Ultrasound

Rump Fat: 0.08 in. REA: 8.2 sq. in. IMF: 2.57

Marble Score: 315 **2/18/2020 Ultrasound** 

Rump Fat: 0.28 in. REA: 12.1 sq. in.

IMF: 3.06

Marble Score: 343
Carcass Data

Pay Weight: 1640 lbs.

HCW: 1062 lbs. % Dress: 64.77% Back Fat: 0.58 in. Yield Grade: 3

Quality Grade: Low Choice

REA: 13.590 sq. in. REA/CWT: 1.28 Marbling Score: 453 Retail Product: 59.38

**Carcass Value** 

\$1914.35

>1050 -\$265.50 Total \$1648.85

Total Feed DM: 5611 Feed to Gain: 8.25

Retail Value average Day on Test: \$6.16



#### Steer #54

#### **Mosher Angus/Evan Vermeer**

Breeder: Mosher Angus

On-test Weight 11/29/2019: 750 lbs. Interim Weight 2/18/2020: 1116 lbs. Off-test Weight 4/27/2020: 1589 lbs.

#### 11/29/2019 Ultrasound

Rump Fat: 0.15 in. REA: 8.6 sq. in. IMF: 4.36

Marble Score: 417 **2/18/2020 Ultrasound** 

Rump Fat: 0.29 in. REA: 12.5 sq. in.

IMF: 5.84

Marble Score: 501
Carcass Data

Pay Weight: 1557 lbs.

HCW: 983 lbs. % Dress: 63.13% Back Fat: 1.06 in. Yield Grade: 3

Quality Grade: High Choice

REA: 13.37 sq. in. REA/CWT: 1.36 Marbling Score: 667 Retail Product: 55.43

Carcass Value \$1771.95 CAB +\$44.43 Total \$1816.38 Total Feed DM: 5222 Feed to Gain: 7.46

Retail Value average Day on Test: \$6.09



#### Steer #55 Muscatine, Scott & Cedar Co. Cattlemen

Breeder:

On-test Weight 11/29/2019: 705 lbs. Interim Weight 2/18/2020: 1018 lbs. Off-test Weight 4/27/2020: 1389 lbs.

#### 11/29/2019 Ultrasound

Rump Fat: 0.12 in. REA: 10.0 sq. in.

IMF: 2.41

Marble Score: 306 **2/18/2020 Ultrasound** 

Rump Fat: 0.22 in. REA: 12.8 sq. in.

IMF: 2.92

Marble Score: 335
Carcass Data

Pay Weight: 1361 lbs.

HCW: 862 lbs. % Dress: 63.33% Back Fat: 0.30 in. Yield Grade: 1

Quality Grade: High Select

REA: 16.98 sq. in. REA/CWT: 1.97 Marbling Score: 392 Retail Product: 68.99

**Carcass Value** 

\$1553.84 YG1 +\$43.10 Select -\$141.54 Total \$1455.40

Total Feed DM: 3938 Feed to Gain: 5.63

Retail Value average Day on Test: \$5.75



#### Steer #56

#### **Beringer Family Farms**

Breeder: Gene Tinker

On-test Weight 11/29/2019: 530 lbs. Interim Weight 2/18/2020: 900 lbs. Off-test Weight 4/27/2020: 1326 lbs.

#### 11/29/2019 Ultrasound

Rump Fat: 0.07 in. REA: 6.3 sq. in. IMF: 3.37

Marble Score: 361

2/18/2020 Ultrasound

Rump Fat: 0.17 in. REA: 9.5 sq. in. IMF: 6.27

Marble Score: 525

**Carcass Data** 

Pay Weight: 1299 lbs.

HCW: 811 lbs. % Dress: 62.41% Back Fat: 0.64 in. Yield Grade: 3

Quality Grade: High Choice

REA: 11.52 sq. in. REA/CWT: 1.42 Marbling Score: 632 Retail Product: 59.59

Carcass Value \$1461.90 CAB +36.66 Total \$1498.56 Total Feed DM: 4567

Total Feed DM: 4567 Feed to Gain: 8.95

Retail Value average Day on Test: \$5.96



## Steer #57 Isaac Sutton

Breeder:

On-test Weight 11/29/2019: 770 lbs. Interim Weight 2/18/2020: 1138 lbs. Off-test Weight 4/27/2020: 1484 lbs.

#### 11/29/2019 Ultrasound

Rump Fat: 0.27 in. REA: 8.4 sq. in. IMF: 2.82

Marble Score: 330 **2/18/2020 Ultrasound** 

Rump Fat: 0.51 in. REA: 10.3 sq. in.

IMF: 4.54

Marble Score: 427
Carcass Data

Pay Weight: 1454 lbs.

HCW: 943 lbs. % Dress: 64.84% Back Fat: 1.24 in. Yield Grade: 5

Quality Grade: Average Choice

REA: 12.80 sq. in. REA/CWT: 1.36 Marbling Score: 578 Retail Product: 53.39

**Carcass Value** 

\$1699.85 YG5 -\$94.30 Total \$1605.55 Total Feed DM: 5504 Feed to Gain: 7.75

Retail Value average Day on Test: \$4.92



## Steer #58 Mineral Creek Cattle/Streets & Sons Bull Sales

Breeder:

On-test Weight 11/29/2019: 660 lbs. Interim Weight 2/18/2020: 959 lbs. Off-test Weight 4/27/2020: 1237 lbs.

#### 11/29/2019 Ultrasound

Rump Fat: 0.12 in. REA: 8.6 sq. in. IMF: 4.06

Marble Score: 400 **2/18/2020 Ultrasound** 

Rump Fat: 0.33 in. REA: 11.3 sq. in.

IMF: 5.05

Marble Score: 456
Carcass Data

Pay Weight: 1212 lbs.

HCW: 768 lbs. % Dress: 63.35% Back Fat: 0.56 in. Yield Grade: 3

Quality Grade: High Choice

REA: 11.53 sq. in. REA/CWT: 1.50 Marbling Score: 638 Retail Product: 60.93

**Carcass Value** 

\$1384.39 CAB +\$34.71 Total \$1419.11

Total Feed DM: 3865 Feed to Gain: 5.86

Retail Value average Day on Test: \$4.75



### Steer #59 AMVC Veterinary Services/Amer. Maine-Anjou/Iowa Maine-Anjou

Breeder: Ken Grimm Family

On-test Weight 11/29/2019: 660 lbs. Interim Weight 2/18/2020: 994 lbs. Off-test Weight 4/27/2020: 1335 lbs.

#### 11/29/2019 Ultrasound

Rump Fat: 0.09 in. REA: 8.7 sq. in. IMF: 2.09

Marble Score: 288 **2/18/2020 Ultrasound** 

Rump Fat: 0.11 in. REA: 12.4 sq. in.

IMF: 2.85

Marble Score: 331

#### **Carcass Data**

Pay Weight: 1308 lbs.

HCW: 821 lbs. % Dress: 62.75% Back Fat: 0.28 in. Yield Grade: 1

Quality Grade: High Select

REA: 14.62 sq. in. REA/CWT: 1.78 Marbling Score: 380 Retail Product: 66.84

#### **Carcass Value**

\$1479.93 YG1 +\$41.05 Select -\$134.81 Total \$1386.17 Total Feed DM: 3759 Feed to Gain: 5.57

Retail Value average Day on Test: \$5.38



#### Steer #60 Brad Kooima

Breeder: Advanced Beef

On-test Weight 11/29/2019: 710 lbs. Interim Weight 2/18/2020: 1049 lbs. Off-test Weight 4/27/2020: 1410 lbs.

#### 11/29/2019 Ultrasound

Rump Fat: 0.09 in. REA: 8.2 sq. in. IMF: 2.86

Marble Score: 332 **2/18/2020 Ultrasound** 

Rump Fat: 0.18 in. REA: 11.1 sq. in.

IMF: 3.58

Marble Score: 373
Carcass Data

Pay Weight: 1382 lbs.

HCW: 882 lbs. % Dress: 63.83% Back Fat: 0.32 in. Yield Grade: 2


Quality Grade: Low Choice

REA: 14.27 sq. in. REA/CWT: 1.62 Marbling Score: 492 Retail Product: 65.21

**Carcass Value** 

\$1589.89 YG2 +\$26.46 Total \$1616.35 Total Feed DM: 4265 Feed to Gain: 6.22

Retail Value average Day on Test: \$6.12



#### Steer #61 Bob Butcher

Breeder:

On-test Weight 11/29/2019: 770 lbs. Interim Weight 2/18/2020: 1136 lbs. Off-test Weight 4/27/2020: 1467 lbs.

#### 11/29/2019 Ultrasound

Rump Fat: 0.18 in. REA: 9.8 sq. in. IMF: 2.65

Marble Score: 320 **2/18/2020 Ultrasound** 

Rump Fat: 0.39 in. REA: 12.2 sq. in.

IMF: 3.37

Marble Score: 361
Carcass Data

Pay Weight: 1438 lbs.

HCW: 932 lbs. % Dress: 64.83% Back Fat: 0.759 in. Yield Grade: 3

Quality Grade: Low Choice

REA: 13.98 sq. in. REA/CWT: 1.50 Marbling Score: 483 Retail Product: 59.86

Carcass Value

\$1680.02

Total \$1680.02

Total Feed DM: 4517 Feed to Gain: 5.75

Retail Value average Day on Test: \$5.72